

## NASTER class RUSSIAN ALMOND EPISODE 3



**WHAT YOU NEED** 180-grit file, e-file, ceramic bit.

## Dafne Fernández



Working as a nail professional since 2009, Dafne Fernández, known for both her nail sculpture, structure and art skills, is the founder and owner of Stanzy Nails & Beauty, Botica Puré, Mano Santa Nail Art and the director of the Stanzy Academy in Mexico City. Dafne became globally renowned after taking the role of global educator for Artistic Nail Design from 2012-2018. A champion tech, Dafne has won accolades in Orlando, Vegas, Pasadena and at the first Nailympia Canada in 2019. Dafne is an international judge and has educated in Japan, USA, China, Turkey, The Netherlands, UK, Russia, Belgium, Brazil, Chile, New Zealand, Australia and Greece. She's also the host of the first Nailympia Mexico (30-31 Oct 2021).

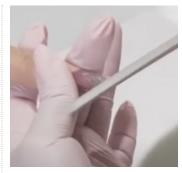
## FILING TO FINISH







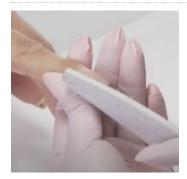
and pull the form down so you don't injure the client's hyponychium.



File the free edge at a 45-degree angle.



Dafne Fernández
STANZY NAILS & BEAUTY
Mexico City
stanzy.com.mx
IG: @stanzynb @stanzyacademy





File sidewalls at a 45-degree angle

## MASTER *class* RUSSIAN ALMOND BY DAFNE FERNÁNDEZ









File the center of the nail at a 0-degree angle. Support the free edge under the nail with your finger while you file.

5

File each side of the center of the nail in a zig-zag position.







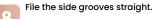


File the cuticle area very slowly and carefully so as not to cut the skin.



File the convex smooth and round.







Use the e-file to perfect the cuticle area using a ceramic bit.



Buff and clean and you're done!



